# **Part I: Institutional Data**

# A) Profile of the College

1. Name and address of the college:

Name:	GOVT. GIRLS COLLEGE, SEHORE (M.P.)				
Address:	BHOPAL NAKA, SEHORE (M.P.)				
City:	SEHORE	District:	SEHORE	State:	M.P.
Pin code:	466001				
Website:	: www.mp.gov.in/highereducation/ggdcsehore				

# 2. For communication:

#### **Office**

Name	Area/ STD code	Tel. No.	Fax	e-mail
Principal : Dr. Sarla kasotiya	07562	224706	Nil	heggcseh@mp.gov.in
Vice-Principal : Not Applicable	Nil	Nil	Nil	Nil
Steering Committee Coordinator: <b>Dr. Jaya Sharma</b>	07562	224706	Nil	dr.kriparth@rediffmail. com

# **Residence**

Name	Area / STD code	Tel. No.(s)	Mobile No.
Principal : Dr. Sarla kasotiya	07562	223068	9424454787
Vice-Principal : No Applicable	Nil	Nil	Nil
Steering Committee Coordinator: <b>Dr. Jaya Sharma</b>	Nil	Nil	9977862071

- 3. Type of institution:
  - a. By management

i. Affiliated College



ii.Constituent College

b. By funding:				
		i. Government		$\checkmark$
		ii. Grant-in-aid		
		iii. Self-financing		
		iv. Any other (Specify the type)		
c. By Gender:				[]
		i. For men		
		ii. For woman		$\checkmark$
		iii. Co-education		
4. Is it a recognized minority i	nstitut	ion?		
	Yes		No	$\checkmark$

if yes specify the minority status(religious/linguistic/any other)

(Provide the necessary supporting document)

5. a). Date of establishment of the college:

Date	Month	Year
01	12	1984

b). University to which the college is affiliated (If it is affiliated college)

Barkatullah University, Bhopal (M.P.)

Or which governs the college (If it is an constitutent college)

Not Applicable

6. Dates of UGC recognition:

Under Section	Date, Month & Year (dd-mm-yyyy)	Remarks (If any)
i. 2 (f)	30-07-1998	
ii. 12 (B)	30-07-1998	

(Enclose the Certificate of recognition u/s 2(f) and 12(B) of the UGC Act)

## Annexure - 1

7. Does the University Act provide for autonomy of Affiliated/ Constituent Colleges?

No

If yes, has the college applied for autonomy?

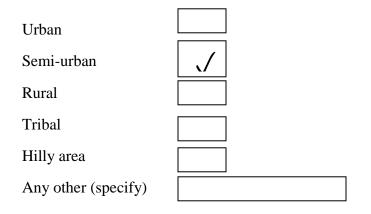
Yes

No 🗸

8. Campus area in acres/sq.mts:

3.82 Acre/15464.60 sq. m.

9. Location of the college:



10. Detail of programmers offered by the institution (Give last year's data)

S.N	Programme Level	Name of the Program /Course	Duration	Entry Qualification	Medium of instruction	Sanctioned Student Strength	Number of students admitted
1.	UG	B.A B.com B.com (Computer) B.C.A B.B.A	3 years	12 <sup>th</sup> passed	Hindi/ English	360 360 120 30 30	207 192 111 015 004
2.	PG	Nil	Nil	Nil	Nil	Nil	Nil
3.	M.Phil	Nil	Nil	Nil	Nil	Nil	Nil
4.	Ph.D.	Nil	Nil	Nil	Nil	Nil	Nil
5.	Certificate Course	Nil	Nil	Nil	Nil	Nil	Nil
6.	UG diploma	Nil	Nil	Nil	Nil	Nil	Nil
7.	PG diploma	Nil	Nil	Nil	Nil	Nil	Nil

11. List the departments:

Departments: **ARTS** 

Faculty of Arts Economics, Political Science, Sociology, Hindi Literature, English Literature, Urdu Literature, Home Science and History.

Departments: COMMERCE

Faculty of Commerce, Accounting, Management, Applied Economics, Computer.

Departments: B.C.A Bachelor of Computer Application

Departments: B.B.A Bachelor of Business Administration

12. Unit Cost of Education

(Unit cost = total annual expenditure budget (actual) divided by the number of students enrolled)

- (a). Including the salary component = Rs. 20,015/-
- (b). excluding the salary component = Rs. 4536/-

# **B).** Criterion-wise Inputs

# **Criterion I: Curricular Aspects**

1. Does the College have a stated

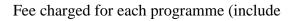
Vision?

Mission?

Objective?

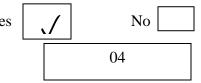
2. Does the college offer self-financed Programmes? Yes

If yes, how many?



Certificate, Diploma, Add-on course etc)

Yes	$\checkmark$	No	
Yes	$\checkmark$	No	
Yes	$\checkmark$	No	



S. N.	Programme	Fee
	(B.Sc., B.Com.	charged
	etc.)	in Rs.
1.	B.Com(Computer)	7729/-
2.	B.A. History	1539/-
3.	B.C.A.	7729/-
4.	B.B.A	7729/-

3. Number of Programmes offered under

Annual system





Trimester system

Semester system

4. Programmes with

a. choice based credit system

Yes No	$\checkmark$	Number	
--------	--------------	--------	--

b. inter/multidisciplinary approach

Yes		No	$\checkmark$	Number	
-----	--	----	--------------	--------	--

c.	any	other,	specify
----	-----	--------	---------

Yes	No	$\checkmark$	Number	
-----	----	--------------	--------	--

5. Are the Programmes where assessment of teacher by students is practiced?

Yes	No	1	Number	
		$\sim$		

6. Are there programmes taught only by visiting faculty?


Yes No V Number	Yes	N	o 🗸	Number	
-----------------	-----	---	-----	--------	--

7. New programmes introduced during the last five year.

UG	Yes	$\checkmark$	No	Number	2
PG	Yes		No	Number	
Other (specify)	Yes		No	Number	

- 8. How long does it take for the institution to introduce a new programme within the existing system?
- 9. Does the institution develop and deploy action plans for effective implementation of the curriculum?

Approx One year



No

No

No

No

No

 $\checkmark$ 

 $\checkmark$ 

10. Was there major syllabus revision during the last five years? If yes, indicate the number.

Yes	$\checkmark$	No		Number	05
-----	--------------	----	--	--------	----

11. Is there a provision for project work etc. in the programme? If yes, indicate the number.

Yes 🗸	No		Number	04
-------	----	--	--------	----

Yes

Yes

Yes

Yes

Yes

12. Is there any mechanism to obtain feedback on curricular aspects from

a. Academic Peer?

b. Alumni?

c. Students?

d. Employers?

e. Any other?

# **Criterion II: Teaching-learning and Evaluation**

1. How are students selected for admission into various courses?

a) Through an entrance test developed by the institution

b) Conman entrance test conduct ed by the university / government

c) Through interviews

d) Entrance test and interview

e) Merit at the previous qualifying examination

f) Any other (specify)

Programmer (UG & PG)	Open category SC/ST category		Any other (specify) OBC			
	Highest (%)	Lowest (%)	Highest (%)	Lowest (%)	Highest (%)	Lowest (%)
B.A	64.8%	38.2%	68.6%	35.4%	78%	38.2%
B.C.A.	74.6%	53.9%	51.4%		75%	40.6%
B.B.A	59.8%	Niil			55.4%	46.8%
B.com	72.6%	35.6%	41.3% 50%	38.2% 43.2%	65%	34.4%
B.com(comp)	78.6%	54.2%	71.6% 76.2%	48.4% 45%	82%	49.8%

2. Highest and Lowest percentage of mark at the qualifying examination considered For admission during the previous academic year (2010-11)

3.	Number of working days during the last academic year	2011-12	288
4.	Number of teaching days during the last academic year	2011-12	180

_				
5	Number of	nosition	sanctioned	and filled
5.	runnoer or	position	Suffectioned	una mica

Sancti	Sanctioned/Filled		
Teaching	9	7	
Non-Teaching	2	2	
Technical	2	1	

6. a. Number of regulars and permanent teachers(gender-wise)

Professors

Readers

Sr. Grade lecture/ sr. Asst. professor

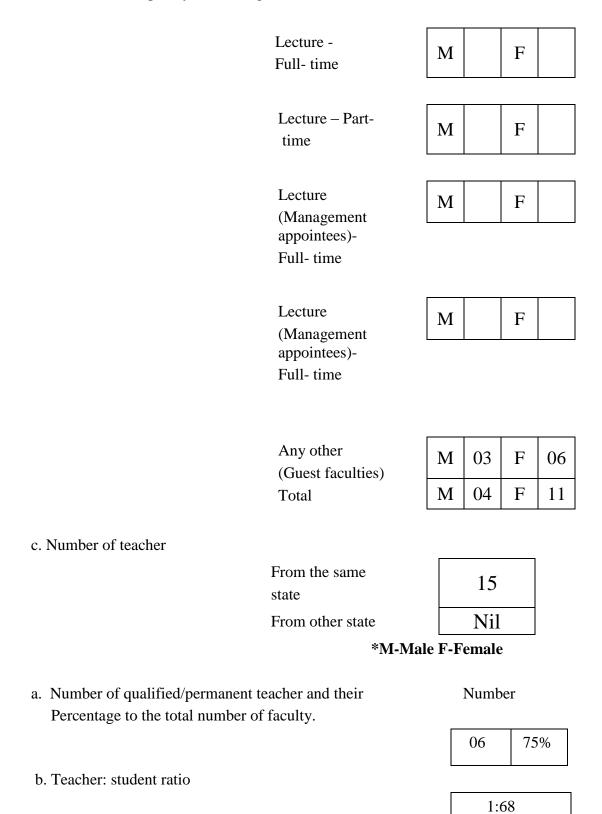
Lectures/ Asst. professor

Μ	_	F	3
М	I	F	-
М	1	F	1
Μ	-	F	1

2	1	

#### b. Number of temporary teachers (gender-wise)

7.



100%

d. Number of teacher with m.phil as the highest qualification and their Percentage to the total faculty strength

c. Number of teacher with PhD as the highest qualification

and their Percentage to the total faculty strength

- e. Percentage of the teacher who have completed UGC,NET and SLET exam
- f. Percentage of the faculty who have served as recourses person in workshop/seminar/conferences during the last five years
- g. Number of faculty development programmer availed by teachers (last five years)

		2011	2010	2009	2008	2007
UGC/FIP programme		Nil	Nil	Nil	Nil	Nil
Refresher:		01	Nil	Nil	Nil	Nil
Orientation		01	Nil	Nil	Nil	Nil
Any (specify)	other					
Seminar		05	14	07	03	10
workshop		06	06	07	05	-


2010

2000

h. Number of faculty development programmer availed by the college during the last five years

- 10 -


	2011	2010	2009	2008	2007
Seminar / workshop / symposia on curricular development, teaching- learning, assessment, etc.	01	02	02	02	Nil
Research management	Nil	Nil	Nil	Nil	Nil
Invited/endowment lectures	Nil	Nil	Nil	Nil	Nil
Any other	Nil	Nil	Nil	Nil	Nil



2011

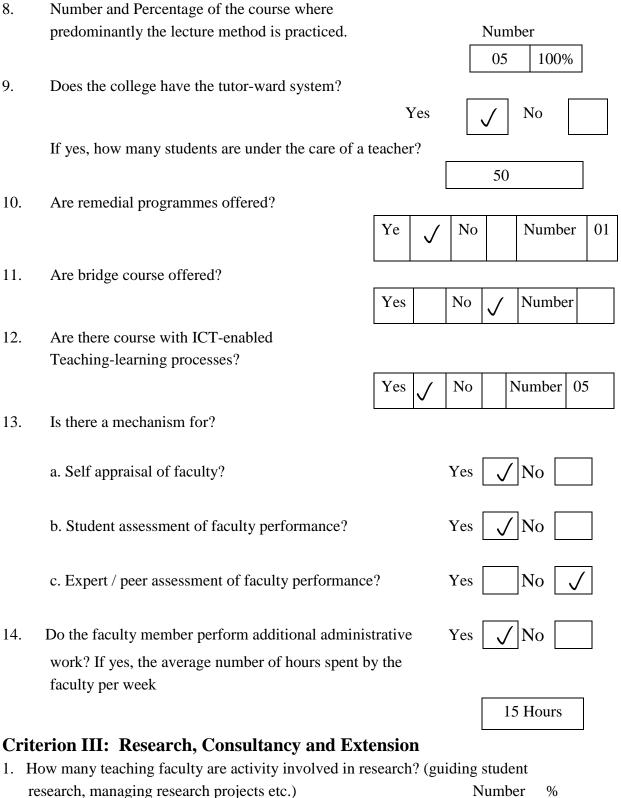
Nil	Nil

06



2000

2007



2. Research collaboration

8.

9.

10.

11.

12.

13.

14.

a) National	Yes	NAAC Re-Accreditation Report
if yes, how many		
b) International	Yes	No 🗸
if yes, how many		
3. Is the faculty involved in cons	ultancy	Yes 🗸 No
work?		
If yes, consultancy earn	ings/	Nil
year (average of last two given)	years may be	
4. a. do the teachers have ongoin	ng/completed research project	cts? Yes No 🗸
If yes, how many? On		
going		
Completed	Nil	

b. Provide the following details about the ongoing research

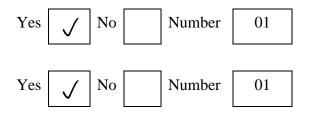
projects

Major projects	Yes	No	$\checkmark$	Number	Agency	Amt
Minor projects	Yes	No	$\checkmark$	Number	Agency	Amt
College projects	Yes	No	$\checkmark$	Number	Amount	
Industry sponsored	Yes	No	$\checkmark$	Number	industry	Amt
Any other						
No. of student research projects	Yes	No	$\checkmark$	Number	Amount sanctioned by the college	

5. Research publication:

International journals	Yes	$\checkmark$	No		Number	01
National journals	Yes	$\checkmark$	No		Number	02
College journals	Yes		No	$\checkmark$	Number	
Books	Yes		No	$\checkmark$	Number	
Abstracts	Yes	$\checkmark$	No		Number	25
Any other	Yes		No	$\checkmark$	Number	
Awards, recognition, patents etc. if any Nil						

- 6. Has the faculty
  - a) Participated in conference?
  - b) Presented research paper in conference?



- Number of extension activities organized in collaboration with other agencies/NGOs(such as Rotary/Lion Club)( average of last tow years)
- Number of regular extension programmes organized by NSS and NCC(average of last two years)

NSSNCC03No Applicable

02



# **Criterion IV: Infrastructure and Learning Resources**

1.

(a) Campus area in acres

9. Number of NCC cadets/units

10. Number of NSS Volunteers/units

(b) Built up area in sq. Meter

(\*1 sq.ft. =0.093 sq.meter)

2. Working hours of the library?

3.82 acre
3604.529 sq.meter

On working days

On holidays

On examination

- Average number of faculty visiting the liabary/day (average for the last two years)
- 4. Average number of students visiting the liabary/day (average for the last two years)
- 5. Number of journal subscribes to the insitution
- 6. Does the liabary have the open access system?
- 7. Total collection(Number)
  - a. Books
  - b. Textbooks
  - c. Refrence books
  - d. Magazines
  - e Current Journals Indian journals Foreign journals
  - f. Peer- reviewed journals
  - g. Back volumes of journals
  - h. E-resources N-List
    CDs/DVD
    Database
    Online journals
    Audio-visual resources
  - i. Special collections(number)

NAAC Re-Accreditation	ı Report
10.30 am to 5.30 pm	
Nil	
10.00 am to 6:00 pm	







yes	$\checkmark$	No	
-----	--------------	----	--

Titles	Volumes
6194	21214
3322	15850
2872	5364
	10

4
Nil
1
1

Yes
No
Yes
Under
process

NAAC	Re-Accr	editation	Report
11110	110 11000	000000000000000000000000000000000000000	1.000.0

		NAAC	Re-Accreditation
Repository	Yes	No	No.
(World Bank, OECD, UNESCO etc.)		$\checkmark$	
Interliabary borrowing facility		✓	
Material acquired under special schemes(UGC,DST)	$\checkmark$		7020
Material for competitive examination including rogjar samachar.yojana	$\checkmark$		250
Book bank	$\checkmark$		5770
Braille material		✓	
Manuscripts		✓	
Any other	$\checkmark$		100
		1	

8. Number of books/journals/ periodicals added during the last two years and their total cost.

	The year before last 2009-10		The year before 2010-11	
	Number	Total cost	Number	Total cost
Text books	1800	124732	1680	181043
books/Reference	54 10000		108	13000
Other book	Nil Nil		Nil	Nil
Journals/periodicals	06 3500		06	3500
encyclopedia	Nil Nil		Nil	Nil
Any other	Nil	Nil	Nil	Nil

#### 9. Mention the

- (i) Total carpet area of the central library (in sq. ft.) .
- (ii) Number of departmental libraries
- (iii) Average carpet area of the departmental libraries
- (iv) Seating capacity of the Central Library (Reading room)
- 10. Status of automation the library

Not initiated

Fully automated

## Partially automated

11. Percentage of library budget in relation to the total budget of the College?

52.10 x 19.4 ft.
& 30.6 x 23 ft
Nil
Nil
 30 students



Govt.	Girls	College.	Sehore (M.P.)

NAAC Re-A	Accreditation I	Report
	4%	

 $\checkmark$  $\checkmark$  $\checkmark$  $\checkmark$ 

10 Comises	/fa a:1:4: a a	arrailahla i		1:1	(:f	tials in the here	`
12. Services	/facinties	available I	n the	norary	(II yes,	tick in the box	)

	Circulation	$\checkmark$
	Clipping	$\checkmark$
	Bibliographic compilation	
	Reference	$\checkmark$
	Reprography	$\checkmark$
	Computer and printing	$\checkmark$
	Internet	$\checkmark$
	Inter-library loan	
	Power backup	
	Information display and notification	$\checkmark$
	User orientation/information literacy	
	Any others (specify)	
13. Average numb	er of books issued/returned per day	
		180
14. Ratio of library	y books to the number of student enrolled	
15 Commuten fosil	141.00	10:1
15. Computer facil	f computer in the college	24
	f department with computer facility	05
$\alpha$ $(1)$		NT

Central computer facility

Budget allocated for purches of computer during the last academic year Amount spent on maintenance and upgrading of computer facilities during the last academic year

- 16 -

Internet facility, connectivity

Dialup	Broadband	Other
Yes	YES	Nil

Number of nodes/computer with internet facility?

16. Is there a workshop/ instrumentation center?

Yes	No 🗸	Available from the year
-----	------	-------------------------------

Yes	No	$\checkmark$	Available from the year	

05	
No	
1,25,600	

17,800

16

18. Is there residential accommodation for faculty?			e-Accreananton Re
Faculty?		Yes	No 🗸
Non-teaching	g staff	Yes	No 🗸
19. Are there student hostels?			
	Yes 🗸	No	Number
If yes, number of students residing in hostel	8		Nil
Male	Yes	No	Number
Femal	e Yes	No	Number
20. Is there a provision for			
a) Sport fields		Yes	✓ No
b) Gymnasium		Yes	No 🗸
c) Women rest rooms		Yes	No 🗸
d) Transport		Yes	No 🗸
e) Canteen/cafeteria		Yes	No 🗸
f) Students center		Yes	√ No
g) Vehicle parking facility		Yes	√ No

# **Criterion V: Student Support and Progression**

#### 1. a. Student strength

(Provide information in the following format for the past two years)

Student Enrolment		UG			PG		N	/I. Ph	il	P	h.D			plom rtifica		Se	lf-Func	led
	М	F	Т	М	F	Т	Μ	F	Т	М	F	Т	М	F	Т	М	F	Т
No. of students from the same state where the college is located 2009-10 2010-11		323 369															156 160	
No. of students from other states																		
No. of NRI students																		
No. of overseas students																		

#### M – Men, F-Female, T-Total

Dropout rate in UG and PG (average for the last two batches) b.

	Number	%
UG	10	2%
PG	Nil	

Financial support for Student: (last Year) 2.

Freeships

Number	Amount
Nil	Nil
Nil	Nil

08	14,11,325
Nil	Nil
01	Nil
Nil	Nil

3. Does the college obtain feedback from students on their campus	
experience?	

(Specify)

Yes	No	$\checkmark$
-----	----	--------------

Scholarship (Government)

Scholarship (Institution)

Any other financial Support

No. of loan facilities:

# 4. Major College Cultural Events (data for last year)

Events		Organized		Participated						
	Yes	No	Number	Yes	No	Number				
Inter-collegiate	$\checkmark$		01	$\checkmark$		5				
Inter-university	Nil			$\checkmark$		4				
National	Nil									
Any other (specify)	Nil									

# 5. Examination Results (data for past five years)

Results		UG						PG			M. Phil				
	1	2	3	4	5	1	2	3	4	5	1	2	3	4	5
Pass Percentage	2006-07	2007-08	2008-09	2009-10	2010-11										
B.A 1	96	82	-	-	-										
B.A 1 (Sem)	-	-	93	94	99										
B.A II (Sem)	-	-	100	91	91										
B.A II	91	97	93	-	-										
B.A III (Sem)	-	-	-	94	97										
B.A IV (Sem)	-	-	-	96	96										
B.A III	95	100	95	98	-										
B.A V (Sem)	-	-	-	-	96										
B.A VI (Sem)	-	-	-	-	RA										
B.COM I	99	72	-	-	-										
B.COM I (Sem)	-	-	90	98	96										
B.COM II (Sem)	-	-	97	98	98										
B.COM II	93	92	90	-	-										
B.COM III (Sem)	-	-	-	99	98										
B.COM IV (Sem)	-	-	-	95	95										
B.COM III	97	100	96	98	-										
B.COM V (Sem)	-	-	-	-	79										
B.COM VI (Sem)	-	-	-	-	85										
B.Sc(Home .Sc) II	100	-	-	-	-										
B.Sc(Home .Sc) III	100	-	-	-	-										
B.C.A. I SEM	-	-	-	-	46										
B.B.A ISEM	-	-	-	-	25										
Number of first classes															
Number of distinction															
Ranks (if any)															

(\* Result Awaited)

6. Number of overseas programmes on campus and income earned


Number	Amount	Agency
None	None	None

7. No. of students who have passed the following examination during the last five years

	1	2	3	4	5
NET					
SLET					
CAT					
TOEFL					
GRE					
GMAT					
Civil services					
(IAS/IPS/IFS)					
Defence Entrance					
Other services					
Any other (specify)					
Patwary,	1	-	1		
Samvida shikshak,	-	2	-	3	3
Bank	1	1	-	-	-

8.	Is there a Student Counselling Centre?
----	--

- 9. Is there a Grievance Redressal Cell?
- 10. Does the college have an Alumni Association?
- 11. Does the college have a Parent-teachers Association?



Yes	$\checkmark$	No	

Yes	$\checkmark$	No	Formed	2005
			in the	
			year	

Yes	No	$\checkmark$	Formed	
			in the	
			year	

# Criterion VI: Governance and Leadership

1. Has the institution appointed a permanent Principal?

If Yes, denote the qualifications

#### If No,

for how long has the position been vacant?

2. Number of professional development programmes held for the Nonteaching staff (last two years)

3. Financial resources of the college (approximate amount) – Last year's data

Grant-in-aid	Nil
Fee from aided courses	Nil
Donation	Nil
Fee from Self-funded courses	9,72,580
Any other (specify) Salary	86,31,000
Allowence	28,86,000
Other receipt	5,77,920

#### 4. Statement of Expenditure ( for last two years)


#### Government Scheme

Item	Before last	last year
% spent on the salaries of faculty	66.20	47.02
% spent on the salaries of non-teaching employees including	14.80	10.51
contractual workers		
% spent on books and journals	0.99	0.84
% spent on Building development	Nil	Nil
% spent on hostels, and other student amenities	Nil	Nil
% spent on maintenance - electricity, water, telephones, infrastructure	0.57	0.69
% spent on academic activities of departments - laboratories, green	Nil	Nil
house, animal house, field trips etc.		
.% spent on research, seminars, etc.	1.66	1.24
% spent on miscellaneous expenditure	15.78	39.70

Yes	$\checkmark$	No	







## 4. Statement of Expenditure ( for last two years)

UGC

Item	Before last	last year
% spent on the salaries of faculty	Nil	Nil
% spent on the salaries of non-teaching employees including	Nil	Nil
contractual workers		
% spent on books and journals	19.85	4.52
% spent on Building development	Nil	91.50
% spent on hostels, and other student amenities	Nil	Nil
% spent on maintenance - electricity, water, telephones, infrastructure	Nil	Nil
% spent on academic activities of departments - laboratories, green	Nil	Nil
house, animal house, field trips etc.		
.% spent on research, seminars, etc.	31.96	0.67
% spent on miscellaneous expenditure	48.19	3.31

## 4. Statement of Expenditure ( for last two years)

JBS

Item	Before last	last year
% spent on the salaries of faculty	16.04	17.41
% spent on the salaries of non-teaching employees including	9.89	9.12
contractual workers		
% spent on books and journals	Nil	2.29
% spent on Building development	44.11	39.49
% spent on hostels, and other student amenities	Nil	2.99
% spent on maintenance - electricity, water, telephones, infrastructure	1.12	Nil
% spent on academic activities of departments - laboratories, green	0.21	1.83
house, animal house, field trips etc.		
.% spent on research, seminars, etc.	Nil	Nil
% spent on miscellaneous expenditure	28.63	26.87

**Note:** The institution may provide the details regarding the above table as per the heads of accounts being maintained. However, care may be taken to cover the above items.

5.	Dates of meetings of Academic and Administrative Bodies during the last two years:	Last year	Year before last
Govern	ning Body		
	al Admn. Bodies (mention only three most ant bodies)		
1-	Janbhagidari Samiti	12-04-2010	27-06-2009
		04-06-2010	12-10-2009
		26-06-2010	16-11-2009
		11-10-2010	21-12-2009
			29-01-2010
2-	Staff Council	01-07-2010	01-07-2009
		09-07-2010	16-12-2009
3-	NSS Advisory Committee	08-09-2010	12-11-2009
		06-10-2010	17-11-2009
		22-03-2011	
Any ot	ther (specify)	Nil	Nil

6. Are there Welfare Schemes for the academic community?

Loans:	
Medical allowance	
Any other (specify)	

Yes	$\checkmark$	No	
Yes	$\checkmark$	No	
Yes		No	

7. Are there ICT supported / Computerised units/processes/activities for the following?

a) Administrative section/ Office

b) Finance Unit
c) Student Admissions
d) Placements
e) Aptitude Testing
f) Examinations

g) Student Records

Yes	$\checkmark$	No	
Yes	$\checkmark$	No	
Yes	$\checkmark$	No	
Yes		No	$\checkmark$
Yes		No	$\checkmark$
Yes	$\checkmark$	No	

 $\checkmark$ 

No

Yes

# **Criterion VII: Innovative Practices**

- 1. Has the institution established Internal Quality Assurance Mechanisms ?
- 1. Do students participate in the Quality Enhancement initiatives of the Institution?
- 3. What is the percentage of the following student categories in the institution?

a. SC	
b. ST	
c. OBC	
d. Women	ſ
e. Differently-abled	ſ
f. Rural	ſ
h. Tribal	ſ
i. Any other (specify) UN	

4. What is the percentage of the following category of staff?

	Category	Teaching	%	Non-teaching	%
		staff		staff	
a	SC	-	-	03	30
b	ST	-	-	-	-
с	OBC	01	17	04	40
d	Women	05	83	03	30
e	Physically-challenged	-	-	01	10
f	General Category	05	83	03	30
g	Any other	-	-	-	-
	(specify)				

- 24 -

Yes	$\checkmark$	No	

Yes	$\checkmark$	No	

15	
2	
62	
100	
0.36	
40	
2	
20	

5. What is the percentage incremental academic growth of the following category of students for the last two batches?

Batch - I (2007-10) Batch - II (2008-11)

		D.	Com		
SN.	Category	At Admission		On completion	on of the course
		Batch I	Batch II	Batch I	Batch II
a.	SC	35.80	50.66	52.20	
b.	ST	46.00	41.33	49.20	ted
с.	OBC	52.00	50	65.40	waited
d.	Women	All	All	All	Ϋ́Υ
e.	Physically challenged	-	-	-	ult
f.	General Category	58.00	39	67.50	Result
g	Any other (specify)	-		-	

B. Com

B. A.

		D	. л.		
SN.	Category	At Admission		On completion of the cou	
		Batch I	Batch II	Batch I	Batch II
a.	SC	44.00	40	59.50	
b.	ST	49.00	NIL	53.00	ted
с.	OBC	52.00	39	59.50	waited
d.	Women	All	ALL	All	A
e.	Physically challenged	Nil	53.77	Nil	ult
f.	General Category	39.00	45	50.80	Result
g	Any other (specify)	Nil	Nil	Nil	

C. Profile of the De	partments (]	If applicable)

		Resp	onses
1.	Name of the Department	Commerce	
2.	Year of Establishment	19	97
3.	Number of Teachers sanctioned and present position	01	01
	(Guest Faculties also invited for Commerce & Computer by JBS)	03	03
4.	Number of Administrative Staff	Nil	
5.	Number of Technical Staff	Ni	
6.	Number of Teachers and Students	04/2	71
7.	Demand Ratio (No. of seats : No. of applications)	360:2	71
8.	Ratio of Teachers to Students	1:68	8
9.	Number of research scholars who had their master's degree from other institutions	Nil	
10.	The year when the curriculum was revised last	2008-0 2010-	
11.	Number of students passed NET/SLET etc. (last two years)	Nil	
12.	Success Rate of students (What is the pass percentage as compared to the University average?	95	
13.	University Distinction/ Ranks	Nil	l
14.	Publications by faculty (last 5 years)	Attach Teac Apprais	her's
15.	Awards and recognition received by faculty (last five years)	N	
16.	Faculty who have Attended National and International Seminars (last five years)	01	01
17.	Number of National and International seminars organized (Last five years)	Nil	Nil
18.	Number of teachers engaged in consultancy and the revenue generated	01	Nil
19.	Number of Ongoing projects and its total outlay	Nil	Nil
20.	Research projects completed during last two & its total outlay	Nil	Nil
21.	Number of inventions and patents	Nil	Nil
22.	Number of Ph. D theses guided during the last two years	N	il
23.	Number of Books in the Departmental Library, if any	N	il
24.	Number of Journals/Periodicals	02	
25.	Number of Computers	1	5
26.	Annual Budget	N	il

		Resp	onses
1.	Name of the Department	Sociology	
2.	Year of Establishment	19	84
3.	Number of Teachers sanctioned and present position	01	01
4.	Number of Administrative Staff	Nil	
5.	Number of Technical Staff	Nil	
6.	Number of Teachers and Students	01/2	200
7.	Demand Ratio (No. of seats : No. of applications)	360:	200
8.	Ratio of Teachers to Students	1:2	00
9.	Number of research scholars who had their master's degree from other institutions	N	il
10.	The year when the curriculum was revised last	2008-	09 &
		2010	)-11
11.	Number of students passed NET/SLET etc. (last two years)	N	il
12.	Success Rate of students (What is the pass percentage as compared to the University average?	98	
13.	University Distinction/ Ranks	Nil	
14.	Publications by faculty (last 5 years)	Attached In Teacher's Appraisal Form	
15.	Awards and recognition received by faculty (last five years)	Nil	
16.	Faculty who have Attended National and International Seminars (last five years)	01	01
17.	Number of National and International seminars organized (Last five years)	Nil	Nil
18.	Number of teachers engaged in consultancy and the revenue generated	01	Nil
19.	Number of Ongoing projects and its total outlay	Nil	Nil
20.	Research projects completed during last two & its total outlay	Nil	Nil
21.	Number of inventions and patents	Nil	Nil
22.	Number of Ph. D theses guided during the last two years	N	il
23.	Number of Books in the Departmental Library, if any	N	il
24.	Number of Journals/Periodicals	Nil	
25.	Number of Computers	Nil	
26.	Annual Budget	Nil	

		Respor	ises
1.	Name of the Department	H	indi
2.	Year of Establishment	19	984
3	Number of Teachers sanctioned and present position	01	01
4	Number of Administrative Staff	1	Nil
5	Number of Technical Staff	1	Nil
6	Number of Teachers and Students	01	/542
7	Demand Ratio (No. of seats : No. of applications)		60:100 960:542
8	Ratio of Teachers to Students	1:	542
9	Number of research scholars who had their master's degree from other institutions	1	Nil
10	The year when the curriculum was revised last		8-09 & 10-11
11	Number of students passed NET/SLET etc. (last two years)	1	Nil
12	Success Rate of students (What is the pass percentage as compared to the University average?		98
13	University Distinction/ Ranks	Nil	
14	Publications by faculty (last 5 years)	Tea	hed In cher's sal Form
15	Awards and recognition received by faculty (last five years)	Nil	
16	Faculty who have Attended National and International Seminars (last five years)	01	Nil
17	Number of National and International seminars organized (Last five years)	01	Nil
18	Number of teachers engaged in consultancy and the revenue generated	01	Nil
19	Number of Ongoing projects and its total outlay	Nil	Nil
20	Research projects completed during last two & its total outlay	Nil	Nil
21	Number of inventions and patents	Nil	Nil
22	Number of Ph. D theses guided during the last two years	1	Nil
23	Number of Books in the Departmental Library, if any	Nil	
24	Number of Journals/Periodicals	Nil	
25	Number of Computers	Nil	
26	Annual Budget	Nil	

		Response	S
1.	Name of the Department	English	
2.	Year of Establishment	198	35
3	Number of Teachers sanctioned and present position	01	Vacant
	(Guest Faculty is Invited)		
4	Number of Administrative Staff	Ni	1
5	Number of Technical Staff	Ni	1
6	Number of Teachers and Students	01/5	42
7	Demand Ratio (No. of seats : No. of applications)	LT 36 Lang. 90	
8	Ratio of Teachers to Students	1:54	42
9	Number of research scholars who had their master's degree from other institutions	Ni	1
10	The year when the curriculum was revised last	2008-0 2010	
11	Number of students passed NET/SLET etc. (last two years)	Ni	1
12	Success Rate of students (What is the pass percentage as compared to the University average?	96	ō
13	University Distinction/ Ranks	Ni	1
14	Publications by faculty (last 5 years)	Ni	1
15	Awards and recognition received by faculty (last five years)	Ni	1
16	Faculty who have Attended National and International Seminars (last five years)	Nil	Nil
17	Number of National and International seminars organized (Last five years)	Nil	Nil
18	Number of teachers engaged in consultancy and the revenue generated	Nil	Nil
19	Number of Ongoing projects and its total outlay	Nil	2.11
20	Research projects completed during last two & its total outlay	Nil	Nil Nil
21	Number of inventions and patents	Nil	Nil
22	Number of Ph. D theses guided during the last two years	Ni	1
23	Number of Books in the Departmental Library, if any	Ni	1
24	Number of Journals/Periodicals	Ni	1
25	Number of Computers	Ni	1
26	Annual Budget	Ni	1

		Respon	ses
1.	Name of the Department	Urdu	
2.	Year of Establishment	1	987
3	Number of Teachers sanctioned and present position	01	Vacant
	(Guest Faculty is Invited)		
4	Number of Administrative Staff		Nil
5	Number of Technical Staff		Nil
6	Number of Teachers and Students	(	01/8
7	Demand Ratio (No. of seats : No. of applications)	36	50:08
8	Ratio of Teachers to Students	1	:08
9	Number of research scholars who had their master's degree from other institutions		Nil
10	The year when the curriculum was revised last		8-09 & 10-11
11	Number of students passed NET/SLET etc. (last two years)		Nil
12	Success Rate of students (What is the pass percentage as compared to the University average?		100
13	University Distinction/ Ranks		Nil
14	Publications by faculty (last 5 years)		Nil
15	Awards and recognition received by faculty (last five years)		Nil
16	Faculty who have Attended National and International Seminars (last five years)	Nil	Nil
17	Number of National and International seminars organized (Last five years)	Nil	Nil
18	Number of teachers engaged in consultancy and the revenue generated	Nil	Nil
19	Number of Ongoing projects and its total outlay	Nil	Nil
20	Research projects completed during last two & its total outlay	Nil	Nil
21	Number of inventions and patents	Nil	Nil
22	Number of Ph. D theses guided during the last two years		Nil
23	Number of Books in the Departmental Library, if any		Nil
24	Number of Journals/Periodicals		Nil
25	Number of Computers	Nil	
26	Annual Budget	Nil	

		Response	es
1.	Name of the Department	Hist	tory
2.	Year of Establishment	20	03
3	Number of Teachers sanctioned and present position	01	01
	(Guest Faculty is Invited by JBS)		
4	Number of Administrative Staff	N	il
5	Number of Technical Staff	Ν	il
6	Number of Teachers and Students	01/	49
7	Demand Ratio (No. of seats : No. of applications)	360	:49
8	Ratio of Teachers to Students	1:4	49
9	Number of research scholars who had their master's degree from other institutions	N	il
10	The year when the curriculum was revised last	2008- 2010	
11	Number of students passed NET/SLET etc. (last two years)	Ν	il
12	Success Rate of students (What is the pass percentage as compared to the University average?	9	5
13	University Distinction/ Ranks	Nil	
14	Publications by faculty (last 5 years)	Nil	
15	Awards and recognition received by faculty (last five years)	Nil	
16	Faculty who have Attended National and International Seminars (last five years)	01	Nil
17	Number of National and International seminars organized (Last five years)	Nil	Nil
18	Number of teachers engaged in consultancy and the revenue generated	Nil	Nil
19	Number of Ongoing projects and its total outlay	Nil	Nil
20	Research projects completed during last two & its total outlay	Nil	Nil
21	Number of inventions and patents	Nil	Nil
22	Number of Ph. D theses guided during the last two years	N	il
23	Number of Books in the Departmental Library, if any	N	il
24	Number of Journals/Periodicals	Nil	
25	Number of Computers	Nil	
26	Annual Budget	N	il

		Response	es
1.	Name of the Department	Political Science	
2.	Year of Establishment	19	84
3	Number of Teachers sanctioned and present position	01	01
4	Number of Administrative Staff	N	ïl
5	Number of Technical Staff	N	ïl
6	Number of Teachers and Students	01/	195
7	Demand Ratio (No. of seats : No. of applications)	360	:195
8	Ratio of Teachers to Students	1:1	.95
9	Number of research scholars who had their master's degree from other institutions	N	il
10	The year when the curriculum was revised last	2008- 2010	-09 & 0-11
11	Number of students passed NET/SLET etc. (last two years)	N	il
12	Success Rate of students (What is the pass percentage as compared to the University average?	9	5
13	University Distinction/ Ranks	N	il
14	Publications by faculty (last 5 years)	Nil	
15	Awards and recognition received by faculty (last five years)	Nil	
16	Faculty who have Attended National and International Seminars (last five years)	01	01
17	Number of National and International seminars organized (Last five years)	01 (State lavel)	Nil
18	Number of teachers engaged in consultancy and the revenue generated	Nil	Nil
19	Number of Ongoing projects and its total outlay	Nil	Nil
20	Research projects completed during last two & its total outlay	Nil	Nil
21	Number of inventions and patents	Nil	Nil
22	Number of Ph. D theses guided during the last two years	N	il
23	Number of Books in the Departmental Library, if any	Nil	
24	Number of Journals/Periodicals	Nil	
25	Number of Computers	Nil	
26	Annual Budget	N	il

		Response	es
1.	Name of the Department	Home S	Science
2.	Year of Establishment	19	85
3	Number of Teachers sanctioned and present position	01	01
4	Number of Administrative Staff	0	1
5	Number of Technical Staff	0	1
6	Number of Teachers and Students	01/	31
7	Demand Ratio (No. of seats : No. of applications)	360	:31
8	Ratio of Teachers to Students	1:3	31
9	Number of research scholars who had their master's degree from other institutions	N	il
10	The year when the curriculum was revised last	2008- 2010	
11	Number of students passed NET/SLET etc. (last two years)	N	il
12	Success Rate of students (What is the pass percentage as compared to the University average?	9	8
13	University Distinction/ Ranks	Nil	
14	Publications by faculty (last 5 years)	Attach Teacl Apprais	her's
15	Awards and recognition received by faculty (last five years)	N	
16	Faculty who have Attended National and International Seminars (last five years)	01	Nil
17	Number of National and International seminars organized (Last five years)	Nil	Nil
18	Number of teachers engaged in consultancy and the revenue generated	Nil	Nil
19	Number of Ongoing projects and its total outlay	Nil	Nil
20	Research projects completed during last two & its total outlay	Nil	Nil
21	Number of inventions and patents	Nil	Nil
22	Number of Ph. D theses guided during the last two years	N	il
23	Number of Books in the Departmental Library, if any	N	il
24	Number of Journals/Periodicals	Nil	
25	Number of Computers	01	
26	Annual Budget	N	il

		Response	es
1.	Name of the Department	Economics	
2.	Year of Establishment	19	84
3	Number of Teachers sanctioned and present position	01	01
4	Number of Administrative Staff	N	il
5	Number of Technical Staff	N	il
6	Number of Teachers and Students	01/	88
7	Demand Ratio (No. of seats : No. of applications)	360	/88
8	Ratio of Teachers to Students	1:8	38
9	Number of research scholars who had their master's degree from other institutions	N	il
10	The year when the curriculum was revised last	2008- 2010	
11	Number of students passed NET/SLET etc. (last two years)	N	il
12	Success Rate of students (What is the pass percentage as compared to the University average?	9	0
13	University Distinction/ Ranks	N	il
14	Publications by faculty (last 5 years)	Attach Teac Apprais	her's
15	Awards and recognition received by faculty (last five years)	N	
16	Faculty who have Attended National and International Seminars (last five years)	01	01
17	Number of National and International seminars organized (Last five years)	Nil	Nil
18	Number of teachers engaged in consultancy and the revenue generated	Nil	Nil
19	Number of Ongoing projects and its total outlay	Nil	Nil
20	Research projects completed during last two & its total outlay	Nil	Nil
21	Number of inventions and patents	Nil	Nil
22	Number of Ph. D theses guided during the last two years	N	il
23	Number of Books in the Departmental Library, if any	Nil	
24	Number of Journals/Periodicals	Nil	
25	Number of Computers	Nil	
26	Annual Budget	N	il

		Respo	nses
1.	Name of the Department	BBA	
2.	Year of Establishment	201	0
3	Number of Teachers sanctioned and present position	01	01
	(Guest Faculty is Invited by JBS)		
4	Number of Administrative Staff	Ni	1
5	Number of Technical Staff	Ni	1
6	Number of Teachers and Students	01/2	15
7	Demand Ratio (No. of seats : No. of applications)	60:1	15
8	Ratio of Teachers to Students	1:1	5
9	Number of research scholars who had their master's degree from other institutions	Ni	1
10	The year when the curriculum was revised last	2010	-11
11	Number of students passed NET/SLET etc. (last two years)	Ni	1
12	Success Rate of students (What is the pass percentage as compared to the University average?	25	
13	University Distinction/ Ranks	Nil	
14	Publications by faculty (last 5 years)	Ni	1
15	Awards and recognition received by faculty (last five years)	Nil	
16	Faculty who have Attended National and International Seminars (last five years)	Nil	Nil
17	Number of National and International seminars organized (Last five years)	Nil	Nil
18	Number of teachers engaged in consultancy and the revenue generated	Nil	Nil
19	Number of Ongoing projects and its total outlay	Nil	Nil
20	Research projects completed during last two & its total outlay	Nil	Nil
21	Number of inventions and patents	Nil	Nil
22	Number of Ph. D theses guided during the last two years	Ni	1
23	Number of Books in the Departmental Library, if any	Ni	1
24	Number of Journals/Periodicals	Nil	
25	Number of Computers	05	í
26	Annual Budget	Nil	

		Responses	
1.	Name of the Department	BC	A
2.	Year of Establishment	201	0
3	Number of Teachers sanctioned and present position	01	01
	(Guest Faculty is Invited by JBS)		
4	Number of Administrative Staff	Ni	1
5	Number of Technical Staff	Ni	1
6	Number of Teachers and Students	01/3	34
7	Demand Ratio (No. of seats : No. of applications)	60:3	34
8	Ratio of Teachers to Students	1:3	4
9	Number of research scholars who had their master's degree from other institutions	Ni	1
10	The year when the curriculum was revised last	2010	-11
11	Number of students passed NET/SLET etc. (last two years)	Ni	1
12	Success Rate of students (What is the pass percentage as compared to the University average?	49	
13	University Distinction/ Ranks	Nil	
14	Publications by faculty (last 5 years)	Ni	1
15	Awards and recognition received by faculty (last five years)	Ni	1
16	Faculty who have Attended National and International Seminars (last five years)	Nil	Nil
17	Number of National and International seminars organized (Last five years)	Nil	Nil
18	Number of teachers engaged in consultancy and the revenue generated	Nil	Nil
19	Number of Ongoing projects and its total outlay	Nil	Nil
20	Research projects completed during last two & its total outlay	Nil	Nil
21	Number of inventions and patents	Nil	Nil
22	Number of Ph. D theses guided during the last two years	Ni	1
23	Number of Books in the Departmental Library, if any	Nil	
24	Number of Journals/Periodicals	Nil	
25	Number of Computers	15	
26	Annual Budget	Ni	1